

# **ACO Technical Services – Run layouts**

## **CAD** design services

For complex projects, ACO can provide a custom trench drain layout using CAD to illustrate required positions and layouts of trench runs.


In order to produce a plan layout, the following information is required:

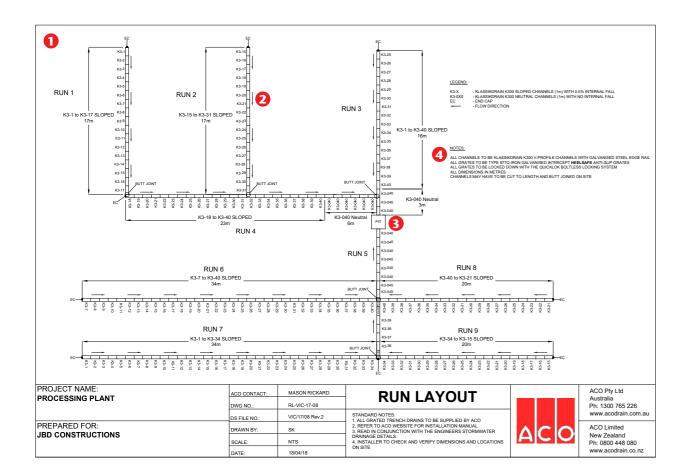
- Plan of site showing elevations.
- Existence of any depth restrictions.
- Position and type of any plumbing fixtures/outlets.
- Position of any permanent structures.
- Liquid flow pattern and type of traffic (including traffic flow).

## **CAD layout results**

#### Ke

- 1 Plan view of trench run layout.
- 2 Direction of liquid flow.
- Position and type of outlet.
- Trench and grate selected.







## **ACO Technical Services** – Product parts and pieces

### **Scheduler**

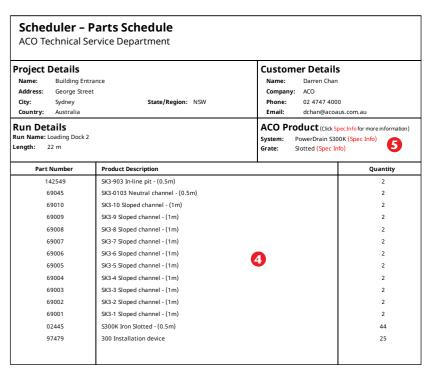
**'Scheduler'** is a purpose written software program that shows trench drain run layouts in plan and elevation views including the position of outlets and accessories.

The program also calculates the Bill of Materials for each run and totals all the runs to ensure the correct parts and pieces are ordered. This service is very useful for onsite installers.

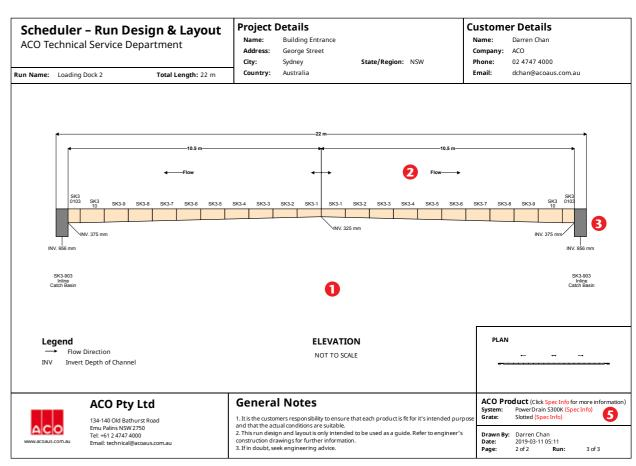
#### Key

- 1 Elevation view of trench run.
- 2 Direction of liquid flow.
- 3 Position and type of outlet.
- 4 Detailed bill of materials.
- 5 Hyperlinks to specification information sheets on products drawn.





For simple trench drains, customers can schedule their own ACO Drain runs.



122

23